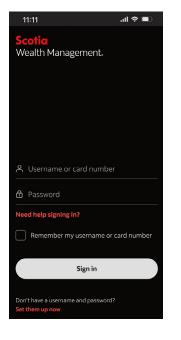
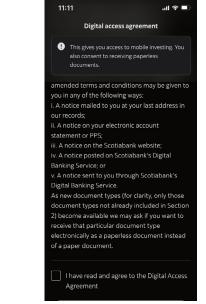
SCOTIA WEALTH MANAGEMENT MOBILE APP: FIRST TIME AUTHENTICATION

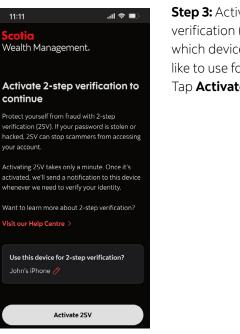
GET STARTED WITH THE SCOTIA WEALTH MANAGEMENT MOBILE APP.



Step 1: Enter your username and password. Tap **Sign in**.



Step 2: Read the Digital Access Agreement (DAA) and tap the checkbox if you have read and agreed to the DAA. Tap **Continue**.



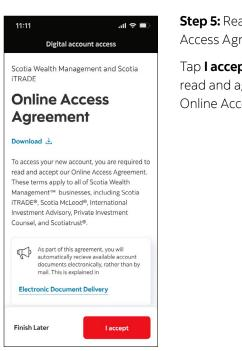
Step 3: Activate 2-step verification (2SV). Confirm which device you would like to use for 2SV. Tap **Activate 2SV**.

11:11	.ıl ≎ ■
Scotia Wealth Manageme	ent.
How would you like to sign in each time?	
Tip: Face ID gives all faces saved on this device access to your Scotiabank accounts.	
Face ID	
Password	

Step 4: Select how you would like to sign in to the app.

Tap either **Face ID** or **Password** to make your selection.

Scotia Wealth Management.

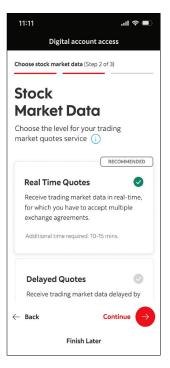


Step 5: Read the Online Access Agreement.

Tap **I accept** if you have read and agreed to the Online Access Agreement.




Step 6: Enter your email and re-enter it once more to confirm. Tap **Continue**.



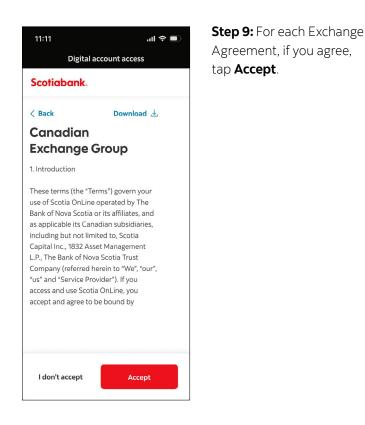
Step 7: Choose the level for your trading markets quote service.

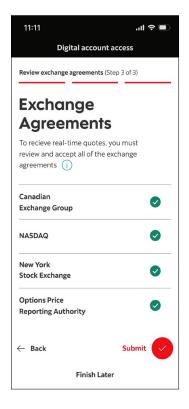
Select either **Real Time Quotes** or **Delayed Quotes**. Tap **Continue**.



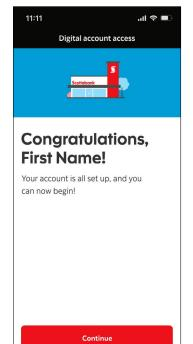
Step 8: Read and if you agree accept all Exchange Agreements including the Canadian Exchange Group, NASDAQ, New York Stock Exchange, and Options Price Reporting Authority.

Tap **Start** to access each agreement.

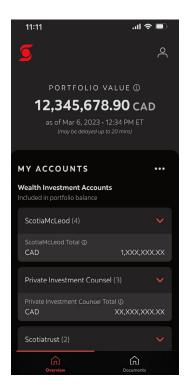




Step 10: After reading and agreeing to all Exchange Agreements, tap **Submit**.



Step 11: Congratulations your account is set up and now you can begin. Tap Continue.



Step 12: View your Accounts on the Overview page.

Scotia Wealth Management.

[®] Registered trademark of The Bank of Nova Scotia, used under licence. Scotia Wealth Management[®] consists of a range of financial services provided by The Bank of Nova Scotia (Scotiabank[®]); The Bank of Nova Scotia Trust Company (Scotiatrust[®]); Private Investment Counsel, a service of 1832 Asset Management L.P.; 1832 Asset Management U.S. Inc.; Scotia Wealth Insurance Services Inc.; and ScotiaMcLeod[®], a division of Scotia Capital Inc. Private banking services are provided by The Bank of Nova Scotia. Estate and trust services are provided by The Bank of Nova Scotia Trust Company. Portfolio management is provided by 1832 Asset Management L.P. and 1832 Asset Management U.S. Inc. Insurance services are provided by Scotia Wealth Insurance Services are provided by ScotiaAcLeod, a division of Scotia Capital Inc. International investment advisory services are provided by Scotia Capital Inc. Financial planning services are provided by The Bank of Nova Scotia and ScotiaMcLeod. Scotia Capital Inc. is a member of the Canadian Investor Protection Fund and is regulated by the Canadian Investment Regulatory Organization. Scotia Wealth Insurance Services Inc. is the insurance subsidiary of Scotia Capital Inc. a member of the Scotiabank group of companies. When discussing life insurance products, ScotiaMcLeod advisors are acting as Life Insurance Agents (Financial Security Advisors in Quebec) representing Scotia Wealth Insurance Services Inc.